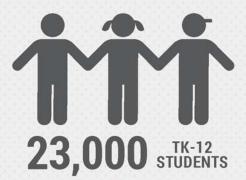
Local Control and Accountability Plan

Colton Joint USD 2017-18 Highlights Page 1 of 2







SCHOOLS





SUBGROUPS



Low Income

g(A)

23%

English Learners

Ħ

<1% Foster Youth

83%

High Need

Preschool, Headstart, Children's Center & Transitional Kindergarten programs

Early Childhood

Programs





Innovating the Way Through the 21st Century

CampED, district-wide College &

District Mission

Build a purposeful community between strong, local businesses, professionals, & government connections & our district, parents & students





GOAL INVESTING \$9,925,477



Increase College & Career Readiness

GOAL INVESTING \$1,955,374



Increase EL Proficiency & Reclassification

HIGHLIGHTED OUTCOMES & METRICS **INCREASE GRADUATION RATE**

4 90%

INCREASE STUDENTS WITH 3+ AP EXAM SCORES

¥ 38%

HIGHLIGHTED ACTIONS, EXPENDITURES & TARGETS 1.A - Maintain work-based learning continuum \$293.022 1.B - Continue ROP partnership \$2,700,000 N/C All Students 1.C - Project Lead the Way to integrate science, math, & engineering curriculum

HIGHLIGHTED OUTCOMES & METRICS



INCREASE ENGLISH LEARNER STUDENTS ACHIEVING **ENGLISH PROFICIENCY**

∓ 68%



INCREASE ENGLISH LEARNER RECLASSIFICATION RATE

★ 17%

HIGHLIGHTED ACTIONS, EXPENDITURES	& TARGETS	O,
2.A - Language Assessment Center for initial &	\$566,739	
annual student testing		(A)
2.B - Provide translator/interpreter for parents	See action 2.A	English Learners
2.C - 3 district-wide EL certificated counselors	See action 1.E	

GOAL INVESTING \$5,453,313



Increase **ELA & Math** Competency

HIGHLIGHTED OUTCOMES & METRICS **INCREASE GRADES 3-8** CAASPP ELA SCORES

¥ 37%

INCREASE GRADES 3-8 CAASPP MATH SCORES

HIGHLIGHTED ACTIONS, EXPENDITURES & TARGETS 3.A - Intensive, individualized reading support for See action 2.E students reading below grade level 3.B - Continue DIBELS use to identify students in \$324,007







need of interventions

Local Control and Accountability Plan

Colton Joint USD 2017-18 Highlights Page 2 of 2



GOAL
#4

INVESTING
\$4,301,622



Improve Student Engagement & School Climate #**5**INVESTING \$8.542.049

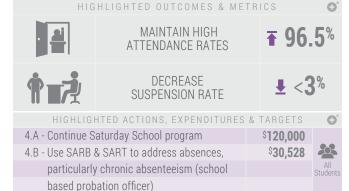



High Quality Learning Environment





Implement State Content & Performance Standards












Promote Parent Participation





Positive & Healthy School Environment

HIG	HLIGHTED OUTCOMES & ME	TRICS	0
TiT	INCREASE PARENT COMMITTEE ATTENDANCE	₹ 47	7 %
	INCREASE PARENT SURVEY COMPLETION	₹ 32) %
HIGHLIG	HTED ACTIONS, EXPENDITURES	& TARGETS	O *
7.A - Maintain b	ilingual community liaisons	\$130,037	₽@Ħ
7.B - Connect ho	omeless families with services	\$100,000	X
7.C - (D)ELAC, S	SC & PTA parent involvement	N/C	202
7.D - Continue S	SWD parent involvement in IEPs	N/C	% SWD



yys Name of the second of the



