55%

A

27%

English Learners

<1%

61%

Lake Tahoe USD 2017-18 Highlights





SCHOOLS



SUBGROUPS Commitment to \$ Literacy

As a foundation for learning, we expect every child to read fluently by 2nd grade



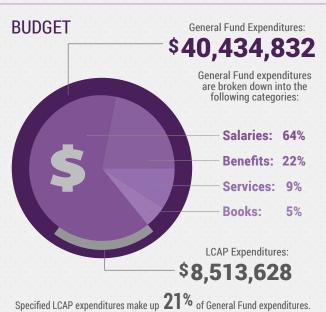
Equal Access to Education

Opportunities to reach high appreciation for different cultures & communities



Technology skills to empower students as lifelong learners & prepare them for their futures










INVESTING \$7,896,000



Increase Academic Performance



HIGHLIGHTED ACTIONS, EXPENDITURES & TARGETS 1.1 - SIPPS & reading intervention programs K-5 \$884,852 1.2 - Math & literacy intervention programs \$361,764 1.3 - Utilize Local, Illuminate & Interim \$57,454 formative assessments K-12 1.4 - Continue PLCs & allocate PD funds \$249,999 1.6 - Maintain 1 to 1 Chromebook ratio \$142,972 1.7 - College & Career Readiness support \$929,739 1.8 - TK Early Childhood Learning Center \$411,371 1.9 - Maintain TK-3 class size reduction \$2,128,676 1.10 - Project & Place Based learning \$70,731 1.11 - Counseling, Wraparound & nursing services \$642,573 1.13 - Attendance Incentive Program, \$54,304 transportation, & SARB 1.15 - Continue ELD program, focus on \$483,266

GOAL

INVESTING **\$341,607**

GOAL

INVESTING **\$205,800**



Maintenance & Operations **Support Instruction**

HIGHLIGHTED OUTCOMES & METRICS



Enhance Stakeholder Communication & Collaboration

HIG	SHLIGHTED OUTCOMES & METR	ics 🕂*
H ith	MAINTAIN STAKEHOLDER MEETINGS	= 490
	MAINTAIN ENGAGEMENT STATE PRIORITIES SURVEY PARENT PARTICIPATION	= 1,338
TAYE	INCREASE EL STUDENT ACTIVITIES PARENT PARTICIPATION	+ 10%
ПСПП	CHIED ACTIONS EVDENDITUDES 8 TA	ADDETS A*

11 11 11	FARTIGIFATION		
HIGHLI	GHTED ACTIONS, EXPENDITURES &	TARGETS	•
2.1 - Cafecitos	to encourage EL parents	\$61,442	€ A EL
2.2 - Improve	stakeholder communication	\$780	E A FI
2.3 - Parent ed	lucation program provides	\$86,074	FA EL
support 8	& encourages involvement		
2.4 - School Sa	afety Program	\$191,311	
2.5 - TK-5 Pare	ent Conferences & Aeries	N/C	A S

Sgobo

<u>=</u> → (→ () → ()	MAINTAIN APPROPRIATELY ASSIGNED & CREDENTIALED TEACHERS	= 10	0%	
†`	MAINTAIN STANDARDS-INSTRUCTIONAL MATERIALS ACCESS	= 10	0%	
- 1:::	INCREASE FACILITIES IN GOOD REPAIR	₹98	3%	
HIGHLIGHTED ACTIONS, EXPENDITURES & TARGETS $lackbox{+}^{\star}$				
3.1 - Conduc	t Site Facility &	\$5,800		
Technology Reviews to ensure			All	
basic needs are met				
3.2 - Continually review the 7 Year		\$200,000		
Facility	Plan & identify			
mainter	nance projects			

Lake Tahoe Unified School District, 1021 Al Tahoe Blvd., South Lake Tahoe, CA 96150; 530-541-2850; www.ltusd.org; CDS#: 09619030000000. @2017 solutions@goboinfo.com, (888) 938-7779


LTEL needs, & ELD standards **GOAL**

\$55,221

N/C



Quality Education Access for Foster Youth



4.4 - Direct caregiver services N/C For additional LCAP resources click or scan the QR code or go to www.goboinfo.com and search for your district

4.3 - Appropriate class placements & changes

