Local Control and Accountability Plan

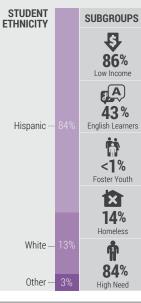


Plan Summary, 2017-18

4,555 TK-12 STUDENTS







DISTRICT STORY

Implemented new California State standards

New teaching approach develops 21st century skills, content knowledge & expertise.



Active student engagement

Multiple measures demonstrate problem solving skill mastery.

Real world skill development

Every student will have the knowledge & tools to succeed in college, work, & life.



BUDGET



Additional Expenditures Not Specified in the LCAP:



- · Before & after school child care programs
- Transportation to & from school
- Facility needs: 1,500 new seats in permanent buildings
- Staffing costs

HIGHLIGHTS

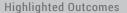
GOAL





Improve







INCREASE SBAC ELA & MATH SCORES



INCREASE EL PERFORMANCE

GOAL





College

Highlighted Outcomes



INCREASE A-G COURSE COMPLETION



INCREASE CTE PARTICIPATION & SKILLS ATTAINMENT

GOAL





Highlighted Outcomes



INCREASE GRADUATION RATE



REDUCE SUSPENSIONS







Parent & Community **Engagement**

Highlighted Outcomes



INCREASE PARENT ADVISORY ATTENDANCE



INCREASE FRC WALK-IN SERVICES

GREATEST PROGRESS

Decreased suspension rate





Status: Medium Change: Decreased







Change: Increased

Improved English Learner progress



Planned Actions to Maintain Progress:

- Continue re-designation support with EL pathways

- Continue implementing PBIS at each site

- Maintain mental health counseling program

- Provide a school resource officer





GREATEST NEEDS

Improve ELA assessment

performance

Indicator: California School Dashboard

Indicator: California

School Dashboard

Status: Low

Change: Maintained



Change: Increased





Planned Actions to Address Needs:

- Teacher professional development & Professional Learning Communities
- Supplemental materials, supplies & technology devices

PERFORMANCE GAPS

Subgroup in Need:





State Indicators:



SWD



Planned Actions to Address Performance Gaps:

- 6-year student plan will monitor identified groups for early intervention & course correction
- Implement multiple models of placing students in the Least Restrictive Environment Inclusion
- Support SDC & RSP mainstreaming & Instructional Aides, teachers & program leads

INCREASED OR IMPROVED SERVICES

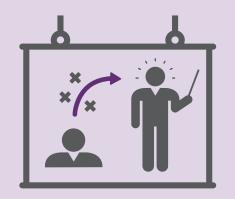



Develop practices to increase staff expertise





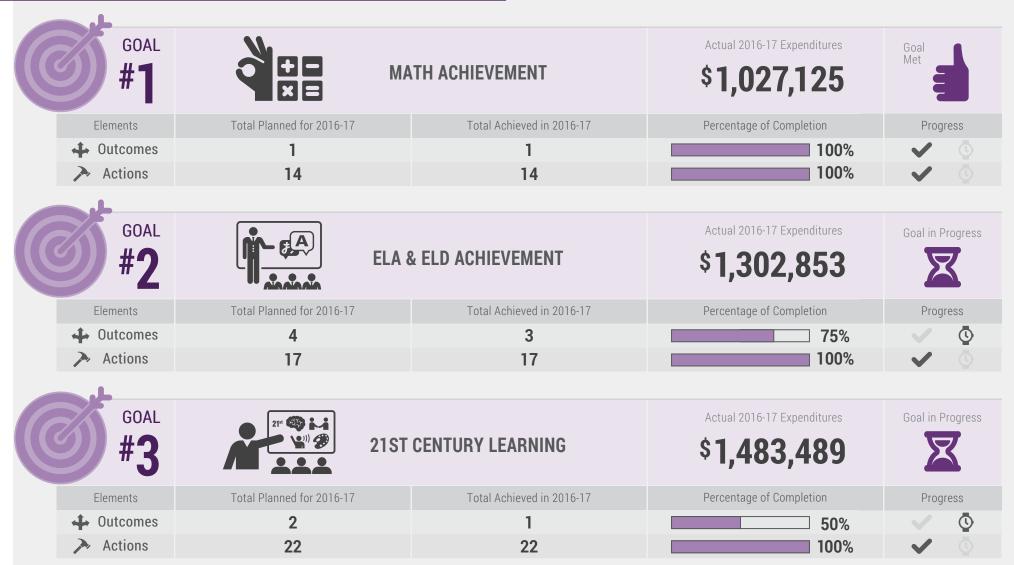


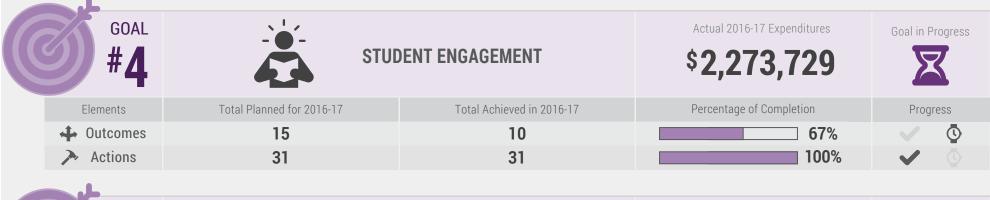












GOAL #5		ESPONSIVE PARENTS, TEACHERS & STAFF	Actual 2016-17 Expenditures \$2,150,972	Goal Met
Elements	Total Planned for 2016-17	Total Achieved in 2016-17	Percentage of Completion	Progress
Outcomes	8	8	100%	✓ 🕓
Actions	21	21	100%	✓ 🕓

GOAL #6	S/EQU	AFE, SUFFICIENT & JITABLE FACILITIES	Actual 2016-17 Expenditures \$834,547	Goal in Progress
Elements	Total Planned for 2016-17	Total Achieved in 2016-17	Percentage of Completion	Progress
Outcomes	13	11	85%	✓ ७
Actions	17	17	100%	✓ 🕓



Total **Planned** 2016-17 LCAP Expenditures

\$9,060,676

VS.

Total **Actual** 2016-17 LCAP Expenditures

\$9,072,714

Towards Full Support of Targeted Students

100%

Exceeded Full Spending







COMMENTS

Received



STAKEHOLDERS Engaged



BOARD MEETINGS Convened



GROUPS Involved



Teachers, Staff, Administrators. Cabinet, Trustees, LCAP Advisory Committee, North Monterey County Community Alliance, SSC, ELAC, DELAC, SPED Parent Advisory, Migrant Parent Advisory, CSEA



Checklist of Items Shared:

- District Profile Data
- State Education Priorities
- I CAP & I CFF Overview
- · School Site Plans



NMCUSD has informed, consulted, and involved school stakeholders in the process of creating the LCAP as summarized above. Communications to stakeholders includes:









2017-18 **Expected Service** Improvement Using

In Total Concentration



Website, email, phone, word of mouth, meetings.

Service Improvement & Fiscal Transparency







Concentration Grant \$9,914,609 Supplemental Grant

\$33,781,901 **Base Grant**

\$6,695,326 Other Revenue (state & local)

\$2,836,942 Federal Revenue

\$53,228,778 Total Revenue:







High Quality & Rigorous Instruction



EXPECTED 2017-18 MEASURABLE OUTCOMES



INCREASE % SCORING 3 OR HIGHER IN ELA






INCREASE EL PERFORMANCE INDICATOR



INCREASE RECLASSIFICATION **RATE & DECREASE LITELS**



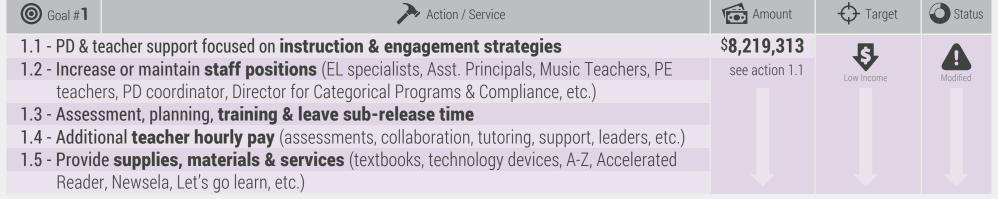
DECREASE STUDENTS















College & Career Readiness



EXPECTED 2017-18 MEASURABLE OUTCOMES



INCREASE A-G COURSE COMPLETION

2017-18 Metric	Baseline
₹ 35% All Students	28%
∓ 45 % NMCHS	28%
₹ 20% English Learners	15%



INCREASE EAP "READY" SCORES





INCREASE AP EXAM ACHIEVEMENT





INCREASE 2.5+ GPAs














Goals, Outcomes & Actions (Continued)

	Amount	T arget	Status
2.1 - 7 CTE teachers & academic counselors to focus on graduation, A-G & AP college	\$2,814,965	ē	Δ
ready & CTE pathways		Low Income	Unchanged
2.2 - 21st Century Learning & Innovation director	see action 2.1	LOW INCOME	Officialiyeu
2.3 - College & career planning coordinator & technician			
2.4 - Educational Options director & Assistant Principal (credit recovery, individualize/blended			
learning, CTE, Adult Ed. support)			
2.5 - Migrant Youth Advisor & Out of School Youth-Migrant Support			
2.6 - Work Experience Specialist & community outreach / marketing Assistant			
2.7 - Supplemental materials, supplies & technology devices (STEM pathway, equipment,			
teacher computers, chromebook carts)			
2.8 - Conference & service opportunities (Counselor Trainings & Conferences, CUE Conferences,			
PLC meetings, EAOP, AP testing fees, transportation, memberships)			









Student Engagement



EXPECTED 2017-18 MEASURABLE OUTCOMES











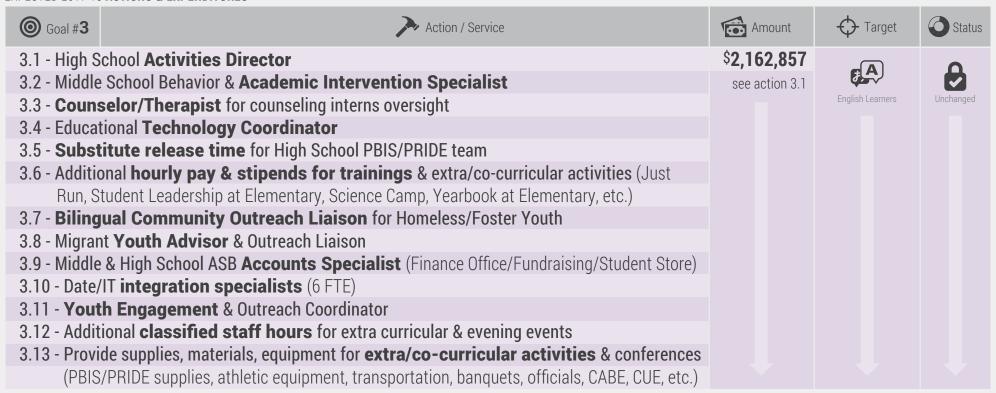


EXPECTED 2017-18 MEASURABLE **OUTCOMES**














Parent & Community Engagement



EXPECTED 2017-18 MEASURABLE OUTCOMES

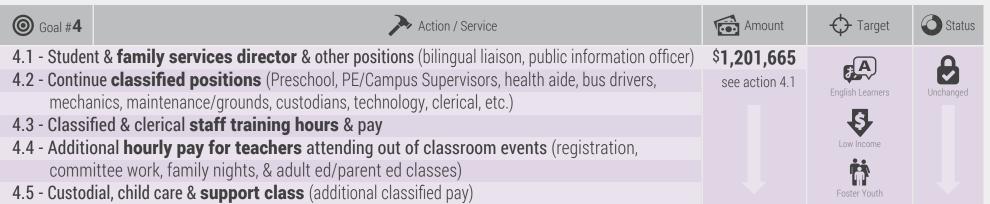













Abbreviations: AP (Advanced Placement), ASB (Associated Student Body), CABE (California Association for Bilingual Education), CHKS (California Healthy Kids Survey), CSEA (California School Employees Association), CTE (Career Technical Education), DELAC (District English Learner Advisory Council), EAP (Early Assessment Program), EAOP (Early Academic Outreach Program), EL (English Learner), ELA (English-Language Arts), ELD (English Language Development), ELAC (English Learner Advisory Council), FRC (Family Resource Center), FTE (Full-time equivalent), FY (Foster Youth), GPA (Grade Point Average), HS (High School), LCAP (Local Control Accountability Plan), LCFF (Local Control Funding Formula), LI (Low Income), MS (Middle school), NMCUSD (North Monterey County Unified School District) NMCHS (North Monterey County High School), PBIS (Positive Behavior Interventions & Supports), PD (Professional Development), PE (Physical Education), PLC (Professional Learning Community), RFEP (Reclassified Fluent English Proficient), SBAC (Smarter Balanced Assessment Consortium), SPED (Special Education), SSC (School Site Council), STEM (Science, Technology, Engineering & Math), UC/CSU (University of California/California State University).





For additional LCAP resources scan or click the QR code or go to www.goboinfo.com & search for your district.



This infographic provides a high-level summary only. For more specific details, please refer to the accompanying 74 page LCAP narrative plan.



North Monterey County Unified School District, 8142 Moss Landing Rd., Moss Landing, CA 95039; Phone: (831) 633-3343; Website: www.nmcusd.org; CDS# 27738250000000. Superintendent: Kari Yeater; Email: kyeater@nmcusd.org

