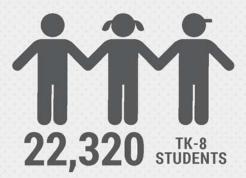
# Local Control Accountability Plan

Ontario-Montclair SD 2017-18 Highlights Page 1 of 2







**SCHOOLS** 





#### **SUBGROUPS**



Low Income



37% English Learners





### **Award-winning Programs**

IB, GATE, AVID, PBIS, STEM, Art Magnet Schools, & Dual Language Academy





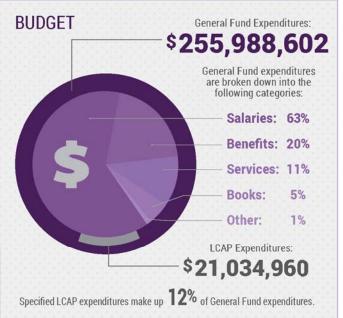
### **College Supports** & Services

College support & awareness through the OMSD Promise Scholars foundation.

### **District Mission**

A world-class education in safe. respectful, & welcoming environments that empowers students, & cultivates college, career, & community partnerships.





**GOAL** 

INVESTING \$5,266,633



**High Quality Learning Environment**  HIGHLIGHTED OUTCOMES & METRICS



MAINTAIN APPROPRIATELY CREDENTIALED TEACHERS =100%



**ENSURE EL TEACHING AUTHORIZATIONS** 

=100%



MAINTAIN FACILITIES IN GOOD REPAIR

=100%



MAINTAIN STUDENT ACCESS TO STANDARDS-ALIGNED MATERIALS

=100%

HIGHLIGHTED ACTIONS, EXPENDITURES 8	& TARGETS	<b>•</b>
1.00 - Recruit & retain highly qualified	\$270,000	**
teachers & support staff		All Students
1.01 - Ensure all teachers have English	N/C	A
Language authorizations		English Learners
1.02 - Develop & provide PD opportunities	\$862,212	
1.03 - Regularly conduct a salary study &	\$3,000	
consider compensation modification		
1.04 - Special Education Internship program	\$11,550	SWE
1.05 - Comprehensive teacher induction	\$170,000	
support program		
1.06 - Enhance school & District facilities	\$100,000	
1.07 - Enhance facilities to support	\$312,000	
technology use		
1.08 - Increase student devices &	\$805,000	
upgrade/maintain staff devices		

# Local Control Accountability Plan

Ontario-Montclair SD 2017-18 Highlights Page 2 of 2



**GOAL** 

\$10,378,786

**GOAL** 

\$4,908,943

**GOAL** 

INVESTING **\$480,598** 




### **Increase Academic** Achievement

**INCREASE STUDENT ACHIEVEMENT** 

INCREASE EL PROFICIENCY

& ACADEMIC ACHIEVEMENT

INCREASE READING



-20 pts ELA

**₹72.6**%

### Increase Student Engagement



HIC	GHLIGHTED OUTCOMES & METR	ics 🚓*
† <b>17</b>	DECREASE SUSPENSION RATE	<b>₹</b> 2.5%
AAX AA	DECREASE CHRONIC ABSENTEEISM	<b>₹7.1</b> %
	INCREASE ATTENDANCE RATE	<b>∓</b> 97.7%

HIGHLIGHTED ACTIONS, EXPENDITURES & TARGETS		HIGHLIGHTED ACTIONS, EXPENDITURES & TARGETS			<b>•</b>		
2.00	- Resources & PD support early literacy &	\$38,000	\$	3.00 - Mentor	services for a safe &	\$1,141,000	\$
	students "reading by third grade" initiative		LI	nurturin	ng learning environment		LI
2.01	- Support pedagogy & new materials	\$65,000		3.01 - Recogniti	on program to increase attendance	\$1,000	
2.02	- Student progress monitoring system	\$144,000	All		staff to monitor chronic	N/C	All
2.03	- Develop a systematic approach to MTSS	\$61,000	(A)	truants	& liaison between school,		
	with Universal Design for Learning		₩ <sub>Φ</sub>		& community agencies		



### **Support Parent** Engagement

HIG	SHLIGHTED OUTCOMES & METF	RICS	<b>O</b> *
řř	EXPAND PARENT INVOLVEMENT & INPUT	= 10	0%
	EXPAND PARENT RESOURCE ACCESS	=10	0%
HIGHLI	GHTED ACTIONS, EXPENDITURES & T	ARGETS	<b>O</b> *
4.00 - Offer pa	rent classes	\$112,598	202

Ontario-Montclair School District, 950 West D Street, Ontario, CA 91762; Phone: 909-459-2500; Website: www.omsd.net; CDS#: 36678190000000



For additional LCAP resources click or scan the QR code or go to www.goboinfo.com and search for your district.

4.01 - Annual Parent Leadership Conference

4.02 - Positive parenting, social/emotional wellbeing, & cultural proficiency workshops

4.03 - Community service, college &

university partnerships



\$30.000

\$80,000

\$163,000