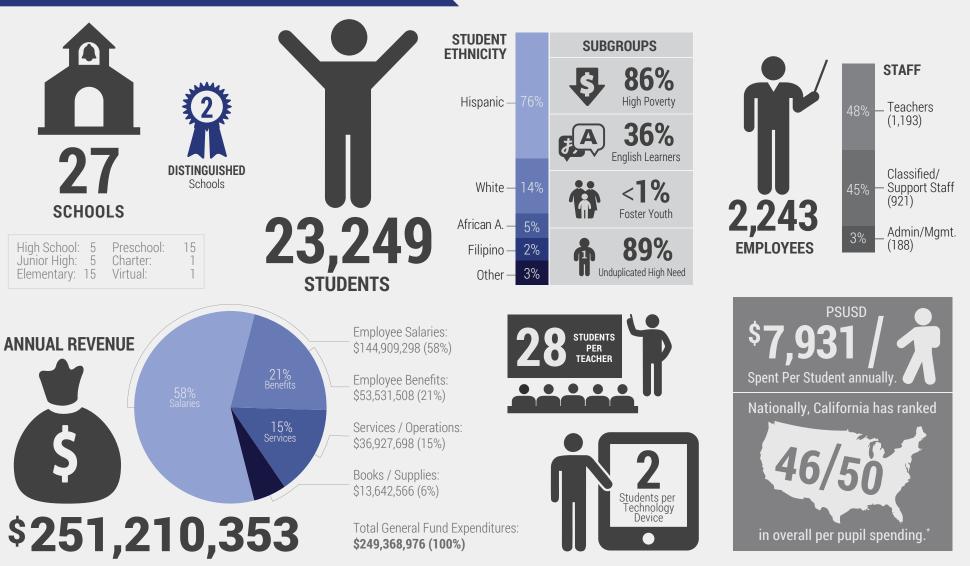
Palm Springs Unified School District

Local Control and Accountability Plan

District Overview



Palm Springs Unified School District, 980 East Tahquitz Canyon Way, Palm Springs, CA 92262, Phone: (760) 416-6000, Website: www.psusd.us, CDS# 3367173.

<u>About This Data</u>: The figures above represent the most recently reported public data available from the California Department of Education, ranging from 2012 to 2015. Some values may not match exactly due to rounding, reporting delays, or anomalies. *State rankings on 2012 data in the most recent 2015 Education Week Quality Counts Report Card.

©2015 solutions@goboinfographics.com (888) 938-7779

2015-16

1. Stakeholder Engagement

Palm Springs Unified School District 2015-16 LCAP

Page 2





WORKSHOPS COMMENTS Held Received



Engaged



Performed



Convened

GROUPS

Groups include: Parents, Students, Teachers, Staff, Administrators. Cabinet, Trustees, LCAAC, PTA, DELAC, CAC. SURFBoardE. Foster Youth Parent Group, FAC, PAC, SSCs, etc..



Conducted

- Checklist of Items Shared:
- District Profile Data
- State Education Priorities
- LCAP & LCFF Overview
- School Site Plans

PSUSD has informed, consulted, and involved school stakeholders in the process of creating the LCAP as summarized above. Communications to stakeholders includes:







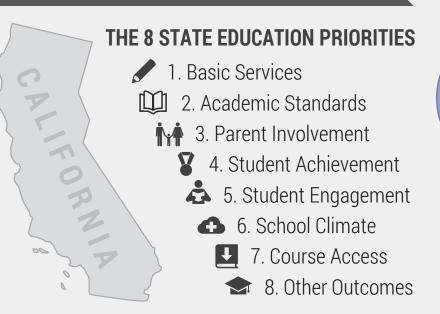


Involved



District website, social media, flyers, automated phone calls, word-of-mouth, email, meetings, newspaper, radio, and television.

State Education Priorities



Each State Priority must be addressed. and is grouped as: Conditions of Learning Outcomes C. Engagement

Stakeholder input is aligned

with California's Education Priorities...

and combined with Top Local Priorities...

resulting in Annual Goals. Actions & Expenditures.

2. Goals, Actions & Expenditures

GOAL # GOAL # CCSS - x = Increased rigor & standards alignment 囗 V **STATE PRIORITIES** Ŧ SERVING **F**A <u>7</u>23 **SUBGROUPS** đ n SCHOOLS Middle

EXPECTED 2015-16 MEASURABLE OUTCOMES







EXPECTED 2015-16 MEASURABLE OUTCOMES



DEVELOP BENCHMARKS TO EVALUATE MATH ACHIEVEMENT



EXPECTED 2015-16 MEASURABLE OUTCOMES




INCREASE DIBELSNEXT PROFICIENCY

Palm Springs Unified School District 2015-16 LCAP Page 4

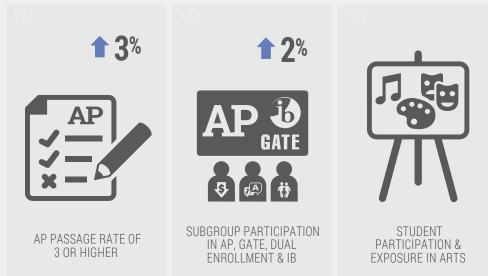


EXPECTED 2015-16 MEASURABLE OUTCOMES





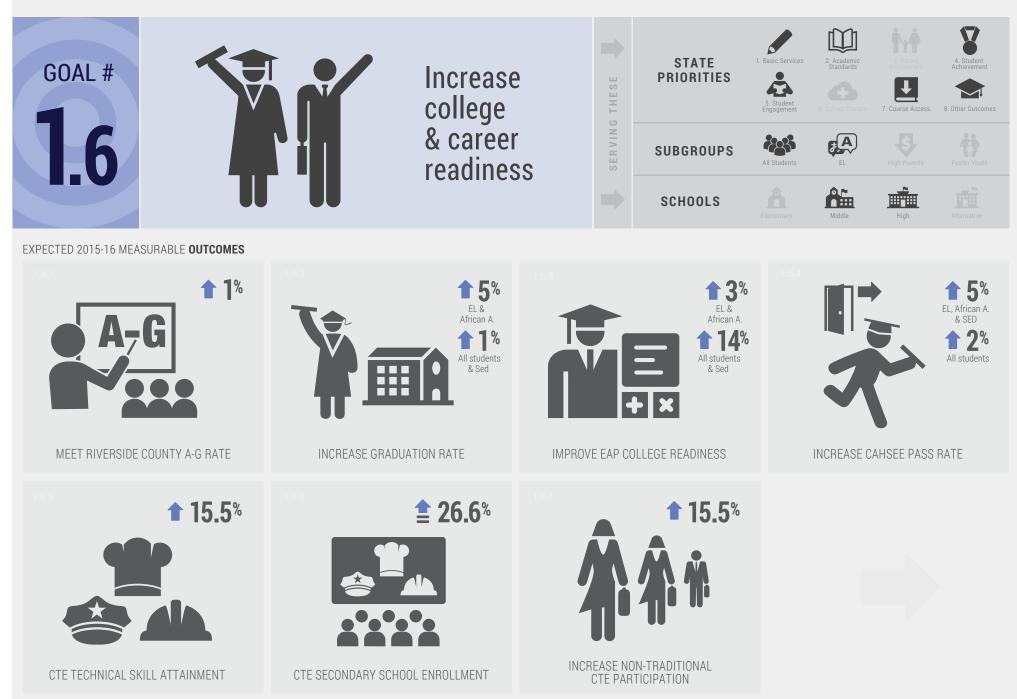
EXPECTED 2015-16 MEASURABLE OUTCOMES



©2015 solutions@goboinfographics.com


Palm Springs Unified School District 2015-16 LCAP

Page 5





EXPECTED 2015-16 MEASURABLE OUTCOMES

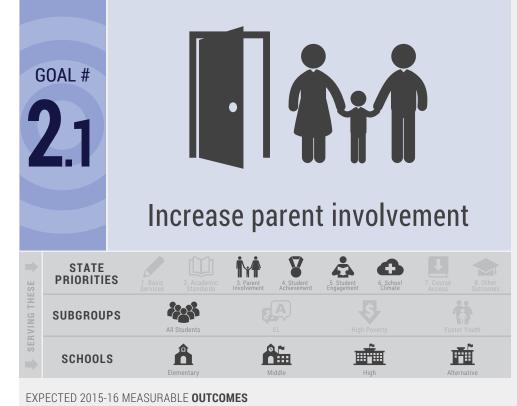


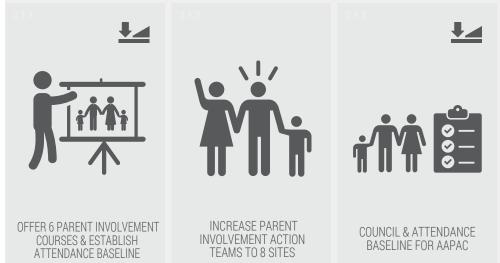
EXPECTED 2015-16 ACTIONS & EXPENDITURES

O Goal #1	Amount	🔶 Target
1.1 – Implement ELA & Science State Standards with standard–aligned materials	\$ 850,000	All Students
1.2 – Special Education teacher on special assignment	\$ 253,000	KA SWD
1.3 – Maintain NGSS TOSA to support CCSS, NGSS, and career tech ed coursework & professional development	\$ 450,000	All Students
1.4 – Extended school year for middle and high school targeted students	\$500,000	•
1.5 – Collaborative lesson study planning time	\$3,000	🕵 🔂 📅 A.A.
1.6 – Provide intervention to support students' achievement in common core math	\$ 125,000	
1.7 – Increase number of highly qualified math teachers	\$25,000	
1.8 – Reduce class size in Secondary (5 FTE)	\$500,000	All Students
1.9 - Reduce class size Grades 4-8	\$3,072,000	
1.10 – Additional instructional minutes & collaboration time	\$4,200,000	
1.11 – Transportation for 2:1:2 collaboration days	\$305,000	
1.12 – Hire 2 middle school math teachers	\$ 173,632	
1.13 - Provide professional development, materials, RTI staffing, data system for early literacy	\$740,000	
1.14 – Increase arts opportunities & define arts programs offered by grade span	\$545,000	
1.15 – Improve college & career readiness (communication with stakeholders, Linked Learning & Career Tech Ed, AVID, Alt. Education / Virtual School, Work Based Learning)	\$ 2,305,000	
1.16 – Increase DAELE 2.1 classrooms	\$ 1,375,000	
1.17 — Supplemental counseling for foster youth & students who have experienced trauma	\$20,000	
1.18 – Site & Centralized Allocations based on number of unduplicated students	\$4,711,247	Foster Youth
1.19 – High School class size reduction in core content classes (increased staffing)	\$ 448,000	🛃 🔂 📅 A.A.
1.20 – Maintain additional counselors in Middle Schools	\$464,000	All Students
1.21 – Maintain high school vice principal positions to Assistant Principal (8 additional work days)	\$71,500	(A) (5) (7) A.A.
1.22 - Middle school class size reduction in core content classes (increase staffing)	\$ 572,000	
1.23 – Hire additional middle & high school prevention specialists	\$500,000	
1.24 – Provide additional math coaches	\$300,000	
1.25 – Maintain additional counselors at Desert Hot Springs High School	\$125,000	Low Income Foster Youth
1.26 – Full day kindergarten pilot at target school site school	\$ 450,000	Youth
1.27 - Reading coach / intervention specialists	\$700,000	
1.28 – Targeted support for long term English Learners	\$ 160,000	All Students
1.29 – Support with assessments for EL students (communication to parents about reclassification process)	\$30,000	EL EL
1.30 – Implement process for identifying and supporting long-term EL students	\$40,000	
1.31 – Research, develop, & implement dual immersion program at a targeted pilot elementary school	\$220,000	
1.32 – Bilingual site support	\$400,000	All Students
 1.33 – Educational services department support (materials, professional development, mileage) 1.34 – Early childhood support (professional development, materials, supplies) 	\$500,000 \$275,000	
1.34 – Early Childhood Support (professional development, materials, supplies)		SED goboinfographics.com

Palm Springs Unified School District 2015-16 LCAP


Page 8








EXPECTED 2015-16 MEASURABLE OUTCOMES



IMPROVE OVERALL STUDENT ATTENDANCE RATES



SCHOOLS




DECREASE STUDENT CHRONIC ABSENTEEISM

G	50AL #						reas h sc pout	se hool t rate	es
ESE	STATE PRIORITIES			3. Parent Involvement	4. Student Achievement	5. Student Engagement	6. School Climate		
SERVING THI	SUBGROUPS	All	All Students						
SER	SCHOOLS					J.	igh		

EXPECTED 2015-16 MEASURABLE OUTCOMES

đ



DECREASE HIGH SCHOOL DROPOUT RATE

Palm Springs Unified School District 2015-16 LCAP Page 10

GOAL # 2.5		Decrease middle school dropout rates	SERVING THESE	STATE PRIORITIES SUBGROUPS SCHOOLS	1. Basic Services 1. Basic Services 1. Basic Services 6. Student 1. Basic Services 6. Students 1. Basic Services 1. Basi	2. scademic 2. scademic 6. School Climate English Learners	A Course Acco	t Achievement ess 8.0ther Outcomes Foster Youth Alternative
EXPECTED 2015-16 MEASURAE	BLE OUTCOMES	↓0 %						
DE EXPECTED 2015-16 ACTIONS	ECREASE MIDDLE SCHOOL DROPOUT	RATE						
Goal #2	& EXPENDITURES	Action / Comise				Amc	unt	🕂 Target
		ACUOD / SELVICE					unit	L'inget
2.1 – Parent outrea		Action / Service				\$ 209 ,(\$ 70 ,(000	African American

Palm Springs Unified School District 2015-16 LCAP

Page 11



- 3.2 Improve campus safety & security (visibility, night security, electronic gate, First Aid / CPR certification, emergency equipment) 3.3 – Maintain 4 Additional Elementary Assistant Principals
- 3.3 Maintain **4 Additional Elementary Assistant Princip** 3.4 – Implement & sustain **PBIS mode with RSP support**
- 3.5 Provide counseling at elementary schools & HS counselor FTE
- **3.6 Mental health support** (30 groups at 10 schools & school site support)
- 3.7 Increase transportation for middle school students
- 3.8 Expand elementary PE (develop curriculum & professional development)
- 3.9 Provide transportation for 3rd Grade ASES swim
- 3.10 Well maintained facilities, staffing, & equipment

©2015 solutions@goboinfographics.com

EA EL

S Low Income

All Students

Low Income

All Students

Ö

\$506,000

\$575.000

\$525,000

\$270,000

\$275.000

\$30,000

\$340.000

\$1,000,000

Palm Springs Unified School District 2015-16 LCAP

Page 12



Ŭ	*		T T
4.1 – Trai r	ing and support for new teachers (peer assistance & review program)	\$ 993,500	
4.2 – Hire 2	2 additional clerical staff to support growth in teacher recruitment	\$ 150,000	All Students
4.3 – Recru	uit & retain qualified, effective staff	\$400,000	
4.4 – Supp	plemental intervention support for Elementary Schools	\$ 550,000	
	Total Specified 2015-16 LCAP Expenditures:	\$32,772,089	

2015-16 EXPECTED SERVICE IMPROVEMENT



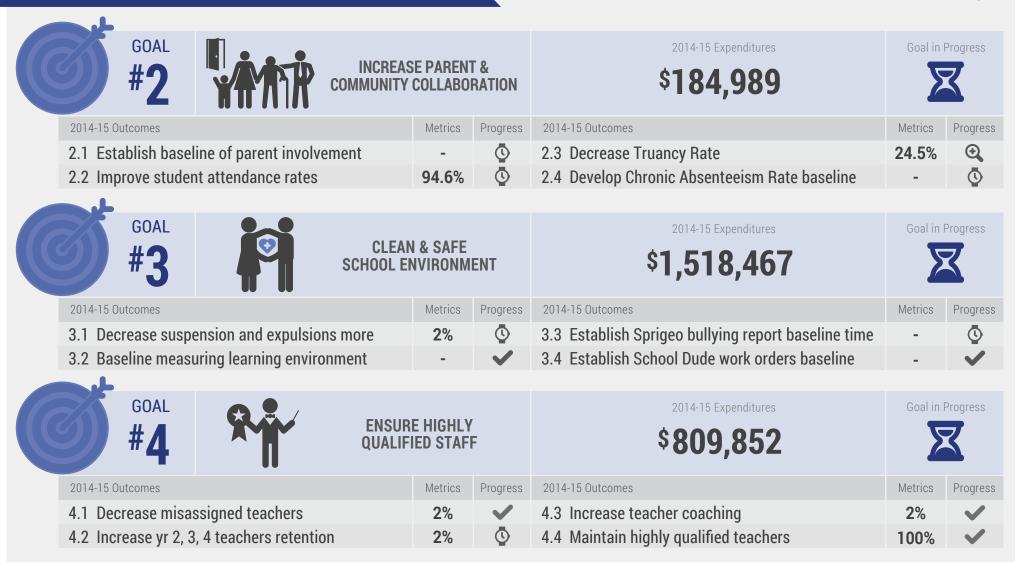
3. Annual Update, 2014-15

	SED RIGOR & S Alignmei		2014-15 Expenditures \$8,539,876	Goal in Progress	
2014-15 Outcomes	Metrics	Progress	2014-15 Outcomes	Metrics	Progress
1.1 Establish Math/ELA baselines	-	٩	1.9 - High school dropout rate	9%	\checkmark
1.2 Maintain Williams compliance	100%	\sim	1.10 - Middle school dropout rate	.25%	٩
1.3 Establish DIBELSNEXT baselines	-	Ū	1.11 - A-G course completion	30.5%	\checkmark
1.4 AMAO Level 1 increase	59%	O	1.12 - AP passing rate	41%	Ð
1.5 AMAO Level 2 increase	26/45%	\checkmark	1.13 - CTE sequence completion	-	٩
1.6 Increased enrollment in AP & GATE	2%	Ū	1.14 - EAP college readiness	16/6%	Ð
1.7 Increased participation in arts	5%	\checkmark	1.15 - Develop technology access baseline	-	\checkmark
1.8 Increased college & career readiness	87%	O	1.16 - Increase DAELE 2.1 classrooms	5%	\checkmark

3. Annual Update, 2014-15 (Continued)

Palm Springs Unified School District 2015-16 LCAP

Page 14



Abbreviations: A.A. (African American), AAPAC (African American Parent Advisory Committee), AMAO (Annual Measurable Achievement Objectives), API (Academic Performance Index), ASES (After School Education and Safety), CAC (Community Advisory Committee), CAHSEE (California High School Exit Examination), CCSS (Common Core State Standards), CPR (Cardiopulmonary resuscitation), CTE (Career Technical Education), DAELE (Digital Advanced Educational Learning Environment), DELAC (District English Learner Advisory Council), EAP (Early Assessment Program), EL (English Learner), ELA (English Language Arts), FAC (Financial Advisory Committee), FTE (Full Time Equivalent), FY (Foster Youth), GATE (Gifted And Talented Education), HS (High School), IB (International Baccalaureate), LCAAC (Local Control Accountability Advisory Committee), LCAP (Local Control Accountability Plan), LCFF (Local Control Funding Formula), L1 (Low Income), NGSS (Next Generation Science Standards), PAC (Preschool Advisory Committee), PBIS (Positive Behavioral Interventions and Supports), PE (Physical Education), PSUSD (Palm Springs Unified School District), PTA (Parent Teacher Association), RSP (Resource Specialist Program), RTI (Response To Intervention), SED (Severe Emotional Disability), SSC (School Site Council), SWD (Students With Disabilities), TOSA (Teacher On Special Assignment).



This infographic provides a high-level summary only. For more specific details, please refer to the accompanying 89 page LCAP narrative plan. 🗊

Palm Springs Unified School District, 980 East Tahquitz Canyon Way, Palm Springs, CA 92262, Phone: (760) 416-6000, Website: www.psusd.us, CDS# 3367173.