Local Control and Accountability Plan

Oak Grove SD 2019-20 Highlights Page 1 of 2



DISTRICT STORY





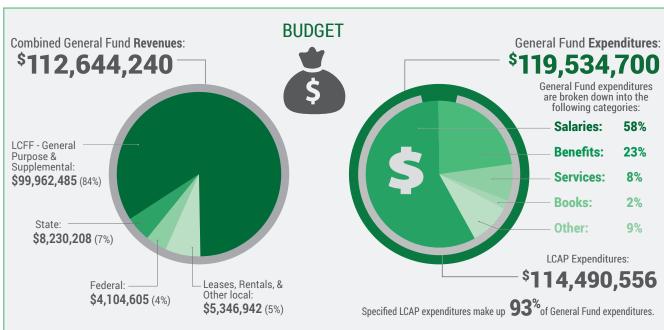








High Need



Core Values

Student Learning, Respect, Integrity, Inclusivity, Positive Interdependence. & Quality Performance





District Vision

Academic, Social, & Emotional Student Success; Making a Difference



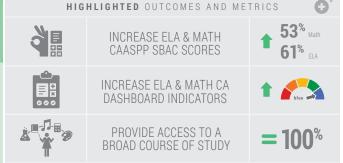
Ensure that every child's potential is achieved



INVESTING GOAL \$59,929,784



Student Proficiency in Common Core State Standards



HIGHLIGHTED	ACTIONS.	EXPENDITURES	AND	TARGETS	
	,,,,,,,,,,,,,,,,,,,,,,,,,,,,,,,,,,,,,,,		,	.,	

1.6 - Provide experiences in art, music, after school §576,661 sports, electives, & other enrichment opportunities





Local Control and Accountability Plan

Oak Grove SD 2019-20 Highlights Page 2 of 2









Accelerate Proficiency of Students with





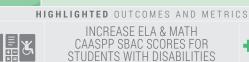
Inclusive Learning Environment for Students with **Disabilities**





Master 21st Century Skills Using **Technology**

6,031,344	\$		Н	ligh N	leeds	3
Н	IGHLIGHTED	OUTCOME	SAND	METRIC	CS	0
FA OOS		SE ELS CLA: DEVELOPED'			+ 39	9.6°
*		SE ENGLISH ASSIFICATIO			+ 12	2%
HIGH	HLIGHTED ACTIO	ONS, EXPEND	DITURES	AND TAR	GETS	0
.1 - Comprehensive 2 year PD model				\$15	1,299	# € 4
.2 - Three days of professional development \$84				\$84	1,547	F A
for all certificated staff					EL	
.3 - English Learner teacher partners \$1,827				7,422	†i	
instructional coaches						Ç.A





MEET THE PERFORMANCE INDICATOR REVIEW MEASURE STATE TARGETS

HIGHLIGHTED ACTIONS, EXPENDITURES AND TARGETS



ENSURE STUDENTS PARTICIPATE IN CAASPP TESTING ON CHROMEBOOKS & LAPTOPS

HIGHLIGHTED OUTCOMES AND METRICS

INCREASE STUDENT

DAILY TECHNOLOGY USE

HIGHLIGHTED ACTIONS, EXPENDITURES A	ND TARGETS	O ,
4.1 - Refresh, maintain & repair Chromebooks & laptops	\$520,000	262
for 2:1 ratio in grades TK-5 & 1:1 in grades 6-8		All
4.2 - Edtech coaching & professional development	\$427,008	
4.3 - Maintain staff technology devices, online	\$637,811	

Oak Grove School District





HIGHLIGHTED OUTCOMES AND METRICS MAINTAIN GOOD OR EXCELLENT

FACILITIES RATING AT ALL SCHOOLS

INCREASE ATTENDANCE RATE

HIGHLIGHTED ACTIONS, EXPENDITURES AND TARGETS

5.1 - Implement, monitor, & provide PBIS

Safe, Engaging & Creative Learning **Environments**





3.1 - Diverse stakeholder committee will develop

program & Severely Handicapped curriculum 3.3 - Analyze effectiveness of intervention programs

a MTSS implementation plan 3.2 - Resources for Autism Specific Preschool

> Actively **Engage Parents** & Community **Members**

\$33.575

\$92.234

)%	
%	IT ATT
m² .	

INCREASE POSITIVE RESPONSES ON CHKS PARENT SURVEY

HIGHLIGHTED OUTCOMES AND METRICS

INCREASE PARENT ATTENDANCE AT DISTRICT MEETINGS

+10%

HI	Gŀ	łL	١G	Н	T	E	I

D ACTIONS, EXPENDITURES AND TARGETS 6.1 - Continue school social workers & expand \$110,203 Student & Learning Supports \$360,712 \$9.773 Ensure that every child's potential is achieved



For additional LCAP resources click or scan the QR code or go to www.goboinfo.com and search for your district.



professional development for site teams 5.3 - Provide student safety on the bus \$3.653.361 K 6.3 - Diverse & qualified community liaisons at all sites 5.4 - Provide individual and small group mental \$110.056 6.6 - Continue to involve parents in district decision H S health services to students in need and input through committees & meetings

\$161.963

1 98

Oak Grove School District, 6578 Santa Teresa Blvd., San Jose, CA 95119; Phone: 408-227-8300; Website: www.ogsd.net; CDS#: 43696250000000

