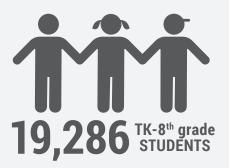
Local Control and Accountability Plan

Ontario-Montclair SD 2022-23 Highlights Page 1 of 2



DISTRICT STORY









STUDENT GROUPS















Award-Winning Programs

IB, GATE, STEM & Art magnet schools, Dual Language Academies, AVID, & PBIS





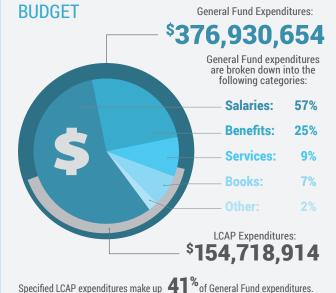
College Supports & Services

Graduate support & awareness through the OMSD Promise Scholars Foundation

District Mission

OMSD is committed to providing a world-class education to all students in safe, respectful, culturally responsive, & welcoming environments that value & empower students, staff, & families to be successful in a dynamic global society by cultivating college, career, & community partnerships





GOAL

#1

\$62,145,820



Provide a High Quality Learning Environment

MAINTAIN APPROPRIATELY ASSIGNED AND FULLY CREDENTIALED TEACHERS ### 100°	, D
INCREASE PERFORMANCE ON MATH AND ELA CAASPP ASSESSMENTS +20 pts	6
MAINTAIN ACCESS TO STANDARDS-ALIGNED INSTRUCTIONAL MATERIALS ### 1009	, O
REDUCE RATE OF CHRONIC ABSENTEEISM 7.5%)
INCREASE ATTENDANCE RATE	%

*	HIGHLIGHTED ACTIONS, EXPENDITURES	& TARGETS	(1)	
6	1.1 - Provide bus transportation to students who	\$3,770,167	cA.	
	live more than 3.5 miles away from school.			
	1.2 - Identify, support, and close learning gaps	\$20,527,543		
S	by providing direct academic services.		₽ II	
	1.3 - Improve infrastructure systems, provide	\$1,599,895		
	student hotspots, and distribute student			
6	and staff technology devices to promote			
	access to virtual and digital learning.			
	1.6 - Expand efforts to recruit and retain	\$125,790		
)	staff to support and maintain rigorous			
	academic learning environments.			
	1.7 - Continue to provide all students with	\$2,279,863		
%	core adopted textbooks and materials.			
	1.9 - Ensure a safe and effective learning	\$9,888,530		
	environment for students and staff.			





Local Control and Accountability Plan

Ontario-Montclair SD 2022-23 Highlights Page 2 of 2



GOAL \$65,695,340




Support Academic Achievement of **All Students**

HIGHLIGHTED EXPECTED OUTCOMES & METRICS IMPROVE PERFORMANCE + 5% ON IREADY MATH AND READING ASSESSMENTS INCREASE ENGLISH LEARNER PROGRESS



2.8 - Continue to design and implement MTSS.

INVESTING GOAL \$25.546.520



Foster Student Engagement & Social-Emotional Wellbeing

HIGHLIGHTED EXPECTED OUTCOMES & METRICS 🕂*						
	REDUCE SUSPENSION & EXPULSION RATES	• 0	%			
	INCREASE ATTENDANCE RATE	1 97	.7 %			
	INCREASE POSITIVE RESPONSE RATE ON MTSS FAMILY SURVEY	90% Sc Ca dad Sc Ca ad Sc Ca a	hool nnectedness iring ults in hool			
HIGHLIGHTED ACTIONS, EXPENDITURES & TARGETS						
3.5 - Provide mei	\$47,306	A EL				
3.6 - Provide staff with mental health and \$46,047						
deescalatin		W				
3.7 - School mentors & consultants will provide \$6,444,861 🛂 🗆						

students with social-emotional support.

3.11 - Ensure safety in-person and online.



Support Parent & Community Engagement

HIGHLIGI	METRICS +*	
Tit	MAINTAIN SITE PARENT INVOLVEMENT GOALS AND ACTIONS AT ALL SCHOOLS	=100%
	INCREASE PARENTS INVOLVED IN LCAP THOUGHTEXCHANGE	+ 20%
₹	INCREASE ENGLISH LEARNER RECLASSIFICATION RATE	15.9 %
HIGHLI	GHTED ACTIONS, EXPENDITURES & TA	ARGETS **

4.1 - Provide a fully-staffed Parent \$599,526 Educational Center. 4.2 - Provide an annual conference featuring \$32.000 educational workshops. 4.8 - Offer interpretation & translation services \$185,846 for families of English Learners.

For additional LCAP resources click or scan the QR code or go to www.goboinfo.com and search for your district.



\$649.597

\$301.150